2021-22 Texas Academic Performance Report (TAPR)

District Name: HURST-EULESS-BEDFORD ISD

Campus Name: SHADY OAKS EL

Campus Number: 220916107

2022 Accountability Rating: A

Distinction Designations:

Academic Achievement in ELA/Reading

Academic Achievement in Mathematics

Academic Achievement in Science

Top 25 Percent: Comparative Closing the Gaps

Postsecondary Readiness

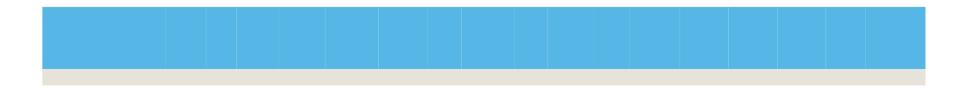
This page is intentionally blank.

Texas Education Agency 2021-22 STAAR Performance (TAPR) SHADY OAKS EL (220916107) - HURST-EULESS-BEDFORD ISD - TARRANT COUNTY

S	School Year	State	District	Campus	African American	Hispanic	White	American Indian				

24%

38%





Texas Education Agency 2021-22 Bilingual Education/English as a Second Language (Current EB Students/EL) (TAPR) SHADY OAKS EL (220916107) - HURST-EULESS-BEDFORD ISD - TARRANT COUNTY

Due to the cancellation of spring 2020 STAAR, 2022 and 2019 School progress and STAAR progress measure data are shown.

	School Year	State	District	Campus	Total Bilingual Education		BE-Trans			ALP Bilingual (Exception)					EB/EL with Parental Denial		Total EB/EL	Monitored & Former EB/EL
All Grades Mathematics	2022	69%	81%	79%	82%	-	82%	-	-	-	57%	-	57%	-	-	82%	76%	78%
	2019	70%	76%	67%	83%	-	83%	-	-		39%	-						





Texas Education Agency 2021-22 STAAR Participation (TAPR) SHADY OAKS EL (220916107) - HURST-EULESS-BEDFORD ISD - TARRANT COUNTY

	State	District	Campus	African American	Hispanic		American Indian		Pacific Islander		Ed	Ed	ously	Non- Continu- ously Enrolled	Econ	EB EL (Current & Monitored)
Not Included in Accountability: Other Exclusions	0%	1%	0%	*	0%	0%	-	-	*	*	0%	-	0%	0%	0%	0%
Not Tested	13%	5%	1%	*	0%	0%	-	-	*	*	0%	-	2%	0%	2%	0%
Absent	2%	2%	0%	*	0%	0%	-	-	*	*	0%	-	0%	0%	0%	0%
Other	10%	3%	1%	*	0%	0%	-	-	*	*	0%	-	2%	0%	2%	0%


* Indicates results are masked due to small numbers to protect student confidentiality.

- Indicates there are no students in the group.

Texas Education Agency 2021-22 Attendance, Graduation, and Dropout Rates (TAPR) SHADY OAKS EL (220916107) - HURST-EULESS-BEDFORD ISD - TARRANT COUNTY

	State	District	Campus	African American	Hispanic		American Indian				Special Ed	Econ Disadv	FB/FI
Attendance Rate	State	District	Campus	American	пэранс	vvinte	mulan	Asian	ISIANUCI	Races	Lu	DISUUV	
2020-21	95.0%	97.4%	96.6%	98.9%	96.3%	97.0%	*	*	*	98.0%	95.7%	96.1%	96.3%
2019-20	98.3%	99.0%	99.2%	97.7%	99.3%	99.2%	*	*	*	98.5%	98.2%		

TEA | School Programs | Assessment and Reporting | Performance Reporting



Texas Education Agency 2021-22 Attendance, Graduation, and Dropout Rates (TAPR) SHADY OAKS EL (220916107) - HURST-EULESS-BEDFORD ISD - TARRANT COUNTY

State District Campu	African s American Hispani	Americar c White Indian	Pacific Asian Islander	Two or More Races	


Texas Education Agency 2021-22 Graduation Profile (TAPR) SHADY OAKS EL (220916107) - HURST-EULESS-BEDFORD ISD - TARRANT COUNTY

Graduates(2020-21 Annual Graduates)Total GraduatesBy Ethnicity:African AmericanHispanicWhite			358,842
By Ethnicity: African American Hispanic White			
African American Hispanic White			
Hispanic White			
White	-	- 313	44,018
	-	- 500	183,306
	-	- 544	103,898
American Indian	-	- 11	1,195
Asian	-	- 152	18,030
Pacific Islander	-	- 38	553
Two or More Races		-	

Texas Education Agency 2021-22 College, Career, and Military Readiness (CCMR) (TAPR) SHADY OAKS EL (220916107) - HURST-EULESS-BEDFORD ISD - TARRANT COUNTY

There is no data for this campus.

Texas Education Agency 2021-22 Staff Information (TAPR)



Texas Education Agency 2021-22 Staff Information (TAPR) SHADY OAKS EL (220916107) - HURST-EULESS-BEDFORD ISD - TARRANT COUNTY

- Indicates there is no data for the item.
- * Indicates results are masked due to small numbers.
- ** When only one student disability or assessment group is masked, then the second smallest student disability or assessment group is masked regardless of size.
- n/a Indicates data reporting is not applicable for this group.
- ? Indicates that the data for this item were statistically improbable or were reported outside a reasonable range.

Link to: PEIMS Financial Standard Reports 2020-21 Financial Actual Report

(To open link in a new window, press the "Ctrl" key and click on the link.)